

# Fitting for 2 top-running wooden doors up to 26 kg (57 lbs.), with groove mounted running track. With soft and self closing mechanism. Design Inslide.


### **Product highlights**

Flexibility Wide range of applications for sliding door cabinets

in any dimension

Productivity Easy installation with tool-less clip-on system and

convenient height adjustment



### **Technical specifications**

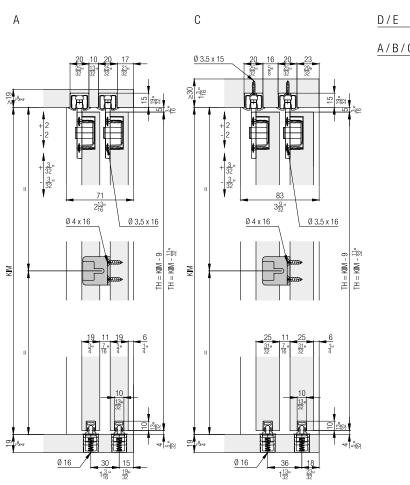
Max. 26 kg (57 lbs.)

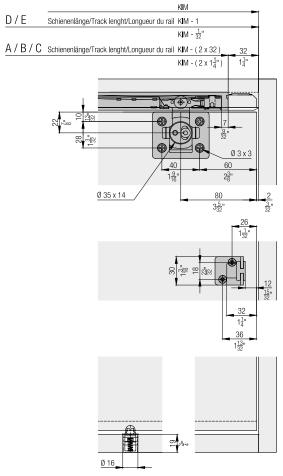
↑ Max. 2200 mm (7'2 5/8")

← Max. 1000 mm (3'3 3/8")

↑ 19–25 mm (3/4" to 31/32")

### **Installation examples**





## Set for 2 wooden doors up to 26 kg (57 lbs.), with height adjustment

		No.	
Hawa Clipo 26 H IS, for 2 doors			053.3353.071
Set consisting of:		053.3353.071	No.
	Running gear, left	2	053.3349.071
	Running gear, right	2	053.3348.071
	Stopper, plastic, gray	4	057.3148.071
	Housing, plastic	4	053.0332.001
212	Fillister head screw, 3.5x16 mm (5/32"x5/8"), steel, zinc-plated	16	766.6052.100
	Follower Hawa Combino/ Hawa Clipo, plastic	1	055.3123.071
	Adapter to follower steel, zinc-plated	1	055.0213.101
	Flat countersunk head chipboard screw 4x16 mm (5/32"x5/8"), steel, zinc-plated	2	600.0000.253
	Bottom guide, plastic, gray	2	055.3081.071

### **Running tracks**

		mm (inch)	No.
		2,500 (8' 2 7/16")	053.3324.250
	A: Single running track, for glue fixing, aluminum, anodized	3,500 (11' 5 25/32'')	053.3324.350
. &	·	6,000 (19' 8 7/32'')	053.3324.600
	B: Single running	2,500 (8' 2 7/16'')	053.3327.250
	track, swivel lug, aluminum, anodized (not for hard wood/	3,500 (11' 5 25/32'')	053.3327.350
	MDF)	6,000 (19' 8 7/32'')	053.3327.600
	C: Single running	2,500 (8' 2 7/16'')	053.3325.250
*	track, for screw fixing, aluminum, anodized	3,500 (11' 5 25/32'')	053.3325.350
		6,000 (19' 8 7/32'')	053.3325.600
///	D: Double running track, for screw	2,500 (8' 2 7/16'')	053.3328.250
	fixing, aluminum, anodized, for door	3,500 (11' 5 25/32'')	053.3328.350
	thickness of 25 mm (31/32'')	6,000 (19' 8 7/32'')	053.3328.600
Grad'	E: Double running track, for screw fixing, aluminum, anodized, for door thickness of 19 mm (3/4")	2,500 (8' 2 7/16")	053.3339.250
	E: Double running track, for srew fixing,	3,500 (11' 5 25/32'')	053.3339.350
	aluminum, anodized, for door thickness of 19 mm (3/4'')	6,000 (19' 8 7/32'')	053.3339.600

### Track end piece set for single running tracks

	No.
Track-end section, for screw fixing, plastic, gray, 2-piece set	053.3354.071
Track-end section, swivel lug, plastic, gray, 2-piece set	053.3355.051

Set consisting	of:	053.3354.071	053.3355.051	No.
	Track-end piece, for screw fixing, plastic	2		053.0334.001
	Chipboard screw, 4x12 mm (5/32"x15/32"), steel, zinc-plated	2		600.0000.704
	Track-end piece, with swivel lug, plastic		2	053.3351.071

### **Guide tracks**

	mm (inch)	No.
	2,500 (8' 2 7/16") 055.3171.250	
Guide track, for glue fixing, plastic, gray	3,500 (11' 5 25/32")	055.3171.350
	6,000 (19' 8 7/32'')	055.3171.600

### **Panels**

		mm (inch)	No.
		2,500 (8' 2 7/16'')	053.5050.250
	Panel for 053.3339., aluminum, anodized	3,500 (11' 5 25/32")	053.5050.350
		6,000 (19' 8 7/32'')	053.5050.600

### **Clip-on components**

		No.
0	Clip component for wooden panel, for 053.3339, every 700–800 mm (2' 3 9/16" to 2' 7 15/32"), aluminum, pre-drilled	053.5051.001

### Soft close up to 15/26 kg (33/57 lbs.)

	No.
Soft close, up to 15 kg (33 lbs.)	057.3159.071
Soft close, up to 26 kg (57 lbs.)	057.3159.072

Set consisting	of:	057.3159.071	057.3159.072	No.
	Soft close, up to 15 kg (33 lbs.)	2		057.3156.071
	Release piece soft close	2	2	057.0182.101
	Thread rolling rounded head screw, M2.5x5 mm (3/32"x3/16"), steel, zinc-plated	2	2	600.0000.764
	Soft close, up to 26 kg (57 lbs.)		2	057.3156.072

### **Guide tracks 4-point guidance**

	mm (inch)	No.
Single guide track, for glue fixing, aluminum, anodized	6,000 (19' 8 7/32'')	053.3296.600

### Components 4-point guidance

	INO.	
Bottom guide Hawa Clipo IS/Hawa Regal C 16, plastic, anthracite	040.3124.071	
Stopper guide track, plastic, grey	053.5094.071	

### Hawa Clipo 26 H IS

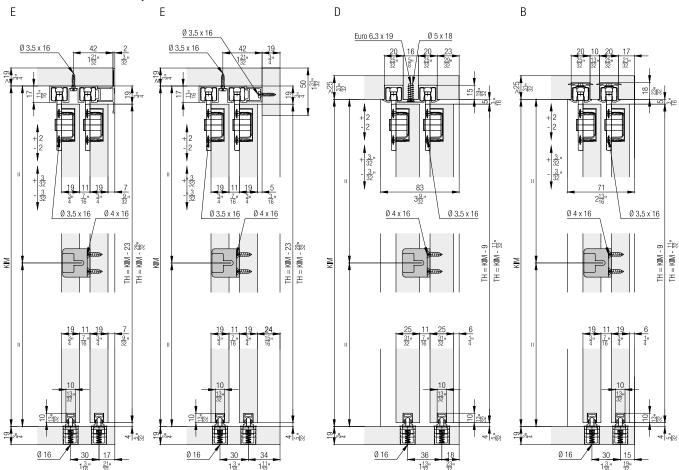
### **Door centering**

			No.
Door centering,	plastic, anthracite, for 2 doors		053.3207.071
Set consisting	of:	053.3207.071	No.
	Housing door centering, plastic, anthracite	2	053.5014.001
	Pin door centering, plastic, anthracite	2	053.0171.001
0	Rubber buffer, plastic, grey	1	025.0107.001

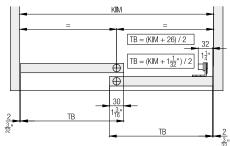
### **Accessories**

		No.
	Track cleaner, plastic, red	040.3142.071

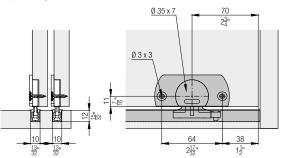
### **Further installation examples**




### **Calculations**



### 4 point guidance

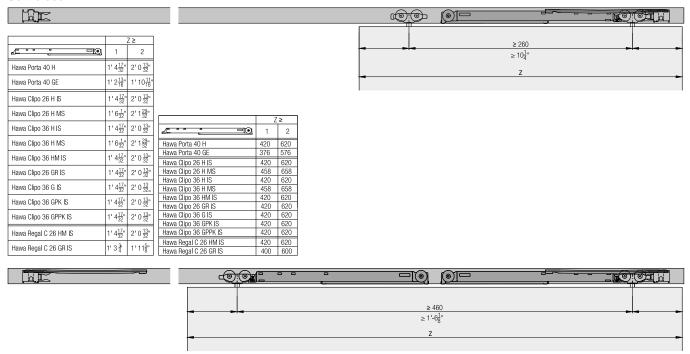


### **Door centering**



### Hawa Clipo 26 H IS

#### Soft close



### Accessories

- Straightening fitting from page 236

### Planning/execution

Further information about the product can be found on www.hawa.com.